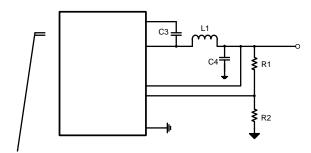
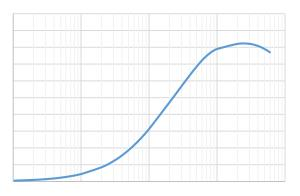


	I rwI	I np INe	ormw I	w	w	I ny		wIMLMLIL	wn n
ON	Ν				MIN L	RY RX	I		
• •						-		-	
•	-						-	-	-
•									-
•	· · ·								
•	-								
YYUR •	LRXI								
• -	<u>_</u>								
•		-						-	-
•									

I

YRL UI YYURL RX I





-

-

out

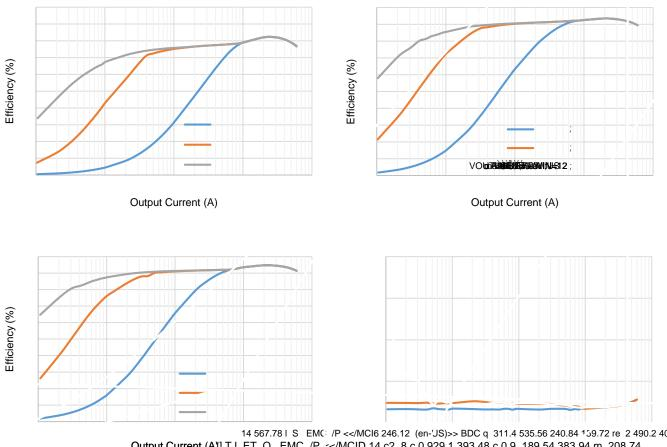
	Connect the pin to VCC to force the device in
	forced Pulse Width Modulation (PWM) operation mode.
	Torced Fulse Width Woddiation (FWM) operation mode.
	-
	-

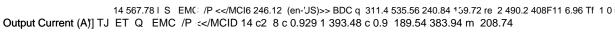
NLXVVN MINMIXYN R PILX MR RX I

	-	

	-		
		· · · · ·	
Ι	Ι		





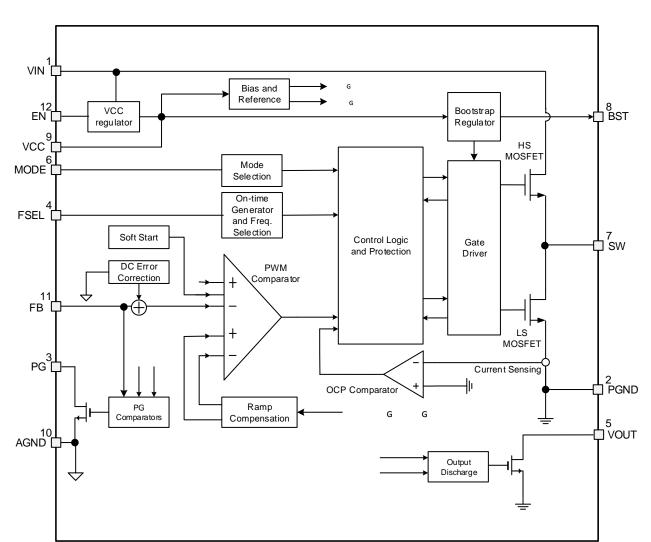






O L RX UIKUXLTIMR P VI





XYN RX I





_

-			
	•	·	

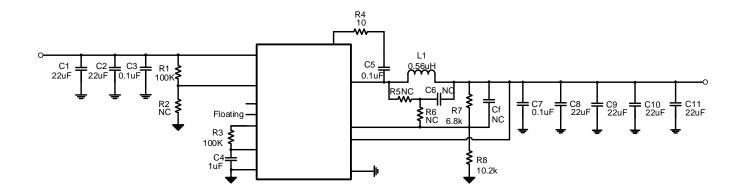
-

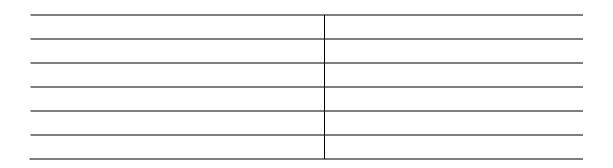


-

-

YYURL RX IR OX V RX I







-

- •
- .

-

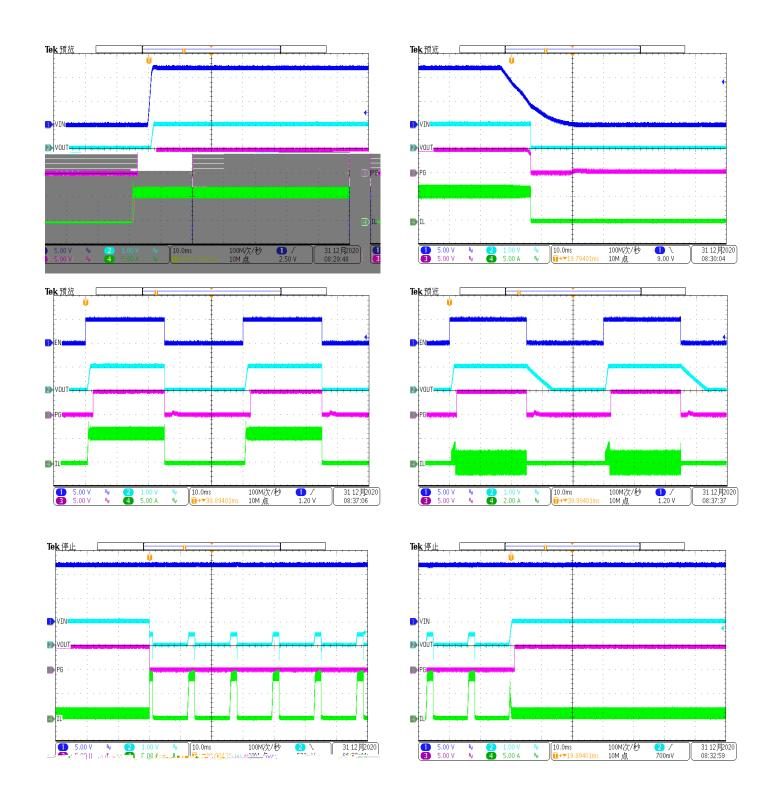
-

- -
- -
- _____

•


- •
- •







- 1.
- 2. 3.
 - h.
- 4.
- 5.
- 6.





Y LT PNIR OX V RX





YNI MI NNUR OX V RX I



